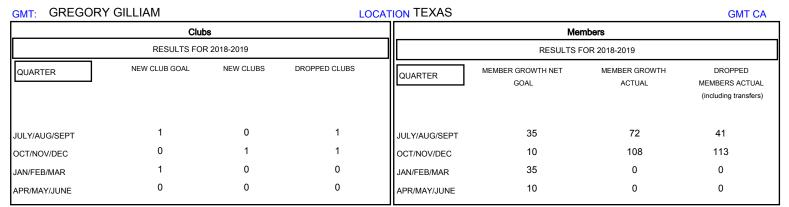
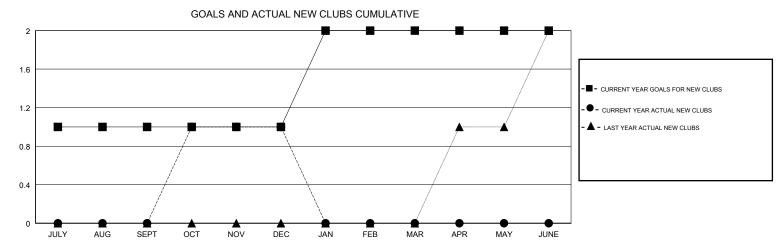


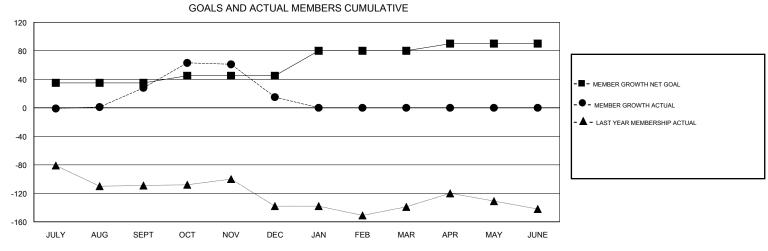
MONTHLY MEMBERSHIP PROGRESS REPORT

District 2 X1

Results as of: 12/31/2018







DROPPED CLUBS: 2		33 CLUBS OF 59 ADDED 1 OR MORE NEW MEMBERS	GENDER DISTRIBUTION MALE 1,195 (66.87%) FEMALE 592 (33.13%)	
DROPPED MEMBERS			Women Percentage Fiscal Year Goal: 40%	
DECEASED	8	CLICK HERE FOR CUMULATIVE MEMBERSHIP DATA	TOTAL FAMILY UNIT MEMBERS	291
CLUB CANCELLED	28			152
OTHER	118		FAMILY MEMBERS PAYING HALF DUES	
TOTAL	154			